Improving Iris Performance using Segmentation with CASIA Database

G.L.Kavitha^{#1}, R.Sankar^{*2}

¹Master of Computer Application, S.A Engineering College, Chennai-77. <u>kavishree.gl@gmail.com</u> ²Asst. Prof., Department of Computer Applications, S.A. Engineering College, Chennai-77.

Abstract— We can recognize humans each other according to their numerous characteristics of age. Identity verification (authentication) in computer systems has been traditionally based on something like password, key, card, pin and etc. Things like keys or cards, however, tend to get stolen or lost and passwords or pin are often forgotten or disclosed. To attain more reliable identification we must use realistic characterization of the given person. Automated Biometrics methods are there for the identity verification. The characteristics are measurable and unique. These appearances should not be duplicable, but it is unfortunately possible to create a copy that is accepted by the biometric system as a true sample. In biometric-based authentication schemes. However, the security of biometric systems can be undetermined in a number of ways. For instance, a biometric template can be replaced by an impostor's template in a system database or it might be stolen and replayed. Consequently, the impostor could gain unauthorized access to a place or a system. Moreover, it has been shown that it is possible to create a physical spoof starting from standard biometric templates. Hence, securing the biometric template is vital to maintain security and integrity of biometric systems. This report actually gives an overview of improving IRIS recognition performance using segmentation with the help of CASIA database.

Keywords —Iris Recognition; Contrast Stretching, Gradient Features; Texture Features; Daugman's Rubber Sheet Model; Information Fusion; Iris Indexing; Quality Enhancements.

1. Introduction

Iris recognition systems gaining interest because of the iris's rich texture offers a strong biometric clue for recognizing individuals, which is located just behind the cornea and in front of the lens. The iris uses the dilator and sphincter muscles that govern pupil size to manage the quantity of light that go into the eye. Near-infrared (NIR) images of the iris's anterior surface reveal complex patterns that the automated systems can use to identify individuals. The iris's textural difficulty and its variation across eyes have led scientists to postulate that the iris is unique across individuals [1].

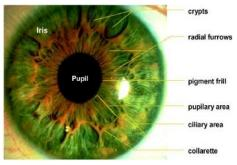


Fig.1: Anatomy of human iris

Further, the iris is the only internal organ readily visible from the outside. Thus, unlike fingerprints environmental effects cannot easily alter its pattern. An iris recognition organization uses pattern matching to compare two iris pictures and generate a match score that reflects their degree of similarity or dissimilarity [2].

2. Existing System

2.1 Image Intensity and Hough Transform

Image intensity performs its curve fitting in two steps: First, [3] the image power information is transformed into a dual edge-map. Second, the edge points converted to contour parameter standards.

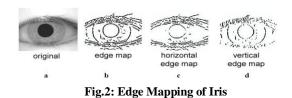
$$G(x,y) = \frac{1}{2\pi\sigma^2} e^{-\frac{(x-x_0)^2 + (y-y_0)^2}{2\sigma^2}}$$

2.2 Hough Transform with Stretching

Hough transforms to detect the eyelids, similar to the upper and lower eyelids with parabolic arc which is representing as:



Engineering and Scientific International Journal (ESIJ) Volume 5, Issue 3, July – September 2018



2.3 Hamming Distances

The Hamming distance gives a measure of same bits between two bit patterns. Using Hamming distance of two tad pattern, a decision can be made whether the two patterns were created from different irises or from the same one.

2.4 Disadvantages

The accuracy of iris detection can be affected by changes in light obscured by eyelashes, lenses and reflections [4]. Deforms non-elastically as pupil changes size. Iris scanners are significantly more expensive than some other form of biometrics. As with other photographic biometric technologies, iris appreciation is at risk to poor image quality, with associated failure to register rates. As with other identification communications (national populace folder ID cards, etc.), civil rights activists have voiced concerns that iris-credit details might help rule to road persons past their will.

3. Proposed System

The contrast was done in the Segmentation stage based on truth and higher efficiency rate. This contrast was made in order to evaluate the impact of dissimilar segmentation methods on the overall performance of the recognition [5]. Proper detection of the internal and external boundaries of iris feel is vital for all iris recognition systems. Finally, a promising feature vector representation using CASIA database has been obtained.

This has resulted in a compact and efficient feature. In addition, a faster similar scheme based on exclusive OR operation to compute bits similarity is proposed, where the product transport out tests was carried out using CASIA database [6]. The experimental grades have shown that the proposed system yields have attractive performances and could be used for personal identification in an efficient and effectual manner and equal to the best iris recognition algorithm found in the current literature.

3.1 Advantages

It is an interior limb that is well secluded against damage by a highly see-through and sensitive membrane. This feature makes it helpful for finger print also. Geometrical configuration controlled by two complementary muscles, control the diameter of the pupil



makes the iris shape more predictable. An iris scan is like an attractive snap can perform from about 10 cm to a few meters away. Encoding and executing are good genetic independence. No two eyes are same.

4. Methodology

Right detection of the inner and outer boundaries of iris feel is vital for all iris approval systems.

- Results up to 99.92 recognition rate for whole CASIA database imagery with small size of feature vector using lesser norm (0.5).
- We have introduced a Novel Efficient Multi-scale approach for iris glory based combined feature extraction methods considering both the textual and topological kind of iris image which is invariant to conversion, degree and rotation [7].

4.1 Parameters Used

- The parameters are examined so that we know which algorithm improves the performance of segmentation in CASIA database. The parameters included are listed as follows.
- *Techniques used* h type of system is used for execution.
- *Misidentification Rate* Determining the rate of fault recognition.
- *Results in CASIA database* Overall working and competence of database.
- *Security issues* Implementation of security issues for best act
- *Degree of freedom* The act of shrewd independence level
- Intra & Inter class visibility checking visibility of course.

4.2 Overview of the System

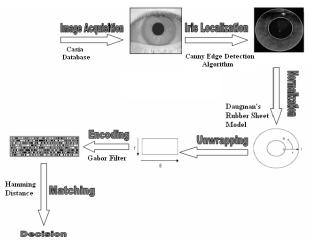


Fig. 3: Overview of Iris System

4.2 Database Organization

The file first name of each image in CASIA-IrisV4 is sole to each other and denotes number of practical properties linked with the image such as division category, left/right/twice, theme identification, class identification, image identification etc [8] [9]. The file identification rules of all six subsets are listed as follows:

 The descriptions of CASIA-Iris-Interval are stored as: \$irispath\$/CASIA-Iris-gap/YYY/S1YYYENN.jpg YYY: the single identifier of subject in the division
 E: 'L' denote left eye and 'R' denote right eye
 NN: the index of the image in the class

2) The imagery of CASIA-Iris-street lightisstored as: \$irispath\$/CASIA-Iris-light/YYY/E/S2YYYENN.jpg YYY: the single identifier of the subject in the subset E: 'L' denotes left look at and 'R' denotecorrect eye NN: the index of the image in the class

3) The descriptions of CASIA-Iris-twin is stored as: \$irispath\$/CASIA-Iris-twin\XX\YE\S3XXYENN.jpg XX: the index of family

Y: the identifier to one of the twins

E: 'L' denote left eye and 'R' denoteaccurate eye NN: the index of the image in the class

4) The images of CASIA-Iris-Distance are stored as:
\$irispath\$/CASIA-Iris-reserveYYY/S4YYYENN.jpg
YYY: the unique identifier of the subject in the subset
E: 'D' denotedouble-eye iris image
NN: the index of the image in the class

5) The images of CASIA-Iris-Thousand are stored as: \$irispath\$/CASIA-Iris-part/YYY/E/S5YYYENN.jpg YYY: the unique identifier of topic in the subset E: 'L' denotes left eye and 'R' denotes right eye NN: the index of the image in the class

6) The images of CASIA-Iris-Sync are stored as: \$iris path\$/CASIA-Iris-Seen/ YYY/S6YYYENN.jpg YYY: the sole identifier of the theme in the division E: 'S' denotes it assynthesize iris image NN: the register of the image in the set

5. Result

From the above judgment, we can say that Multi-scale edge discovery and wavelet change can pick up the presentation of segmentation with CASIA folder. It gives a conclusion of less Misidentification rate with gratitude of 99.92 of low normality (0.5), where high level of security is provided. The cost of procedure of CASIA database is high. Even though it performs well when compare to other

algorithms and both Intra and Inter classes can be clearly seen so, the visibility is also satisfied by CASIA database.

A talented feature vector symbol using CASIA database has been obtained. This resulted in a compact and efficient feature. In addition, a fast and the same scheme based on select OR operation to compute bits resemblance is proposed where the result experimentation was performed using CASIA database. The new results have exposed that the prospect system yield good-looking performance and could be used for own identification in a competent and efficient manner and equal to the best iris recognition algorithm found in the current fiction. The call for hearty identity management will become more acute. Iris ID sees iris skill as a natural well for the corporeal, infosec, and wireless arena. We envisage a day when iris approval technology will deploy in many ways that eliminate scam offer non-repudiation of sales, validate funds transfers, provide signature confirmation, credit card approval and authorized access to healthcare and intellectual property, and so much more.

6. Conclusion

Finally, the comparison was done in the segmentation stage based on accuracy and higher efficiency rate. This comparison was made to estimate the impact of diverse segmentation methods on the total result of the recognition process. Correctly sensing the inner and outer boundaries of iris texture is significant for all iris detection systems. This results up to 99.92 recognition rate for whole CASIA database images with small size of feature vector using lower norm (0.5). We have introduced a novel efficient multi-scale approach for iris recognition based on combined feature extraction methods by considering both the textual and topological features of an iris image which is invariant to translation, scale and rotation. This result in high performance and improves speed and accuracy.

This rising need, as well as Iris ID talent in iris technology, coupled with core interests in IT and wireless.

Reference

- J. W. Lewis, "Biometrics for Secure Identity Verification: Trends and Developments", University of Maryland, 2013.
- [2] J. Daugman, "The Importance of Being Random: Statistical Principles ofIris Recognition", Vol. 36, Pg no. 279-291, 2014.
- [3] L. Ma, T. Tan, Y. Wang, and D. Zhang, "Personal Identification Based on Iris Texture Analysis", IEEE Trans. Pattern Analysis and Machine intelligence, Vol.25, Pg no. 1519-1533, 2015.
- [4] R. Wildes, "Iris Recognition: An emerging biometric technology," Vol. 85, Pg no. 1348-1363, 1997.
- [5] W. Boles, B. Boashah, "A Human Identification Technique Using Images of the Iris and Wavelet Transform," IEEE Trans. on Signal Processing, Vol. 46, Pg no. 1185-1188, 1998.
- [6] J. G. Daugman, "High Confidence Visual Recognition of Persons by a Test of Statistical Independence", IEEE Tans. Pattern Analysis and Machine Intelligence, Vol. 15, Pg no. 1148-1161, 1993.

